ASIAN AND PACIFIC ISLAND CATHOLICS A DEMOGRAPHIC SUMMARY





Secretariat of Cultural Diversity in the Church Asian and Pacific Island Affairs

Contents

Introduction	2
Asian, Native Hawaiian, Pacific Islander – Race, Ethnicity, & Birthplace Group Estimates, 2013 (table)	3
Percentage Catholic in Major Asian & Pacific Island (API) American Subgroups (graph)	4
U.S. arch/dioceses with the most API Catholics (table)	4
Asian American, Native Hawaiian, or Pacific Islander Catholic Population in Episcopal Regions (table)	5
Filipino Catholics, all Asian parishes and Filipino parishes (U.S. map)	5
Vietnamese Catholics, all Asian parishes and Korean parishes (U.S. map)	6
Korean Catholics, all Asian parishes and Vietnamese parishes (U.S. map)	6
Catholicism among Asian Pacific Islanders in the U.S.	7
Frequency of Prayer by Religious Tradition (graph)	8
Catholicism in Asia	9
Catholicism in Migration: From Asia to the United States	10
Percent of Catholics in Sending Nations and among First Generation Asian American Ethnic Groups (graph)	10
Catholicism in the Pacific Islands	11

Introduction



"The USCCB statement Encountering Christ in Harmony: A Pastoral Response to Our Asian and Pacific Island Brothers and Sisters" was "overwhelmingly approved by the U.S. bishops during the Spring 2018 General Assembly." This document "will guide the Catholic Church in the United States in addressing the pastoral needs of Asian and Pacific Island communities and provide a framework for dioceses and parishes for creating their pastoral plans or actions specific to their circumstances."

"Asian and Pacific Islanders are now six percent of the overall

U.S. population. As migration increases their number each year, Asian and Pacific Islanders are among the fastest growing minority groups impacting American society and the Catholic Church as well. The diversity in language, customs, traditions, and values enriches and at the same time challenges the Church in the pastoral care of Asian and Pacific Island Catholic communities. To better serve these growing communities and to empower them to fulfill the Gospel message in their specific place, a national pastoral response by the U.S. bishops serves as a guide to assist dioceses, pastors, API Catholic communities and those who minister to them" says Bishop Oscar Solis, D.D., chairman of the Subcommittee on Asian and Pacific Island Affairs and bishop of Salt Lake City.

Through the pages of this resource that include demographic data and reports from studies, the Asian and Pacific Island Affairs of the Secretariat of Cultural Diversity in the Church provides a snap shot of and relevant background information on Asian and Pacific Island communities. The document Encountering Christ is Harmony is now available online at

http://www.usccb.org/issues-and-action/cultural-diversity/asian-pacific-islander/upload/asian-and-pacific-island-pastoral-response-encountering-christ-in-harmony-2018.pdf

Most Rev. Oscar A. Solis, "Convocation Letter to participants of the meeting to plan for the dissemination and implementation of the USCCB statement Encountering Christ in Harmony: A Pastoral Response to Our Asian and Pacific Island Brothers and Sister." 30 August 2018.

Most Rev. Oscar A. Solis "Message from Bishop Solis: Chairman of The Subcommittee on Asian and Pacific Island Affairs." USCCB, 28 April 2017, http://www.usccb.org/issues-and-action/cultural-diversity/asian-pacific-islander/message-from-bishop-solis-chairman-of-the-subcommittee-on-asian-and-pacific-island-affairs.cfm

Asian, Native Hawaiian, Pacific Islander	
Race, Ethnicity, & Birthplace Group Estimates, 2013	2

	Population	Catholic Population
Asian, Native Hawaiian, Pacific Islander*	15,584,203	2,976,583
Filipino	3,499,921	2,267,949
Vietnamese	1,779,679	494,750
Chinese	4,107,621	349,148
Korean	1,748,324	204,554
Native Hawaiian/Pacific Islander	553,144	151,009
Indian	3,260,460	149,981
Japanese	1,336,000	57,448

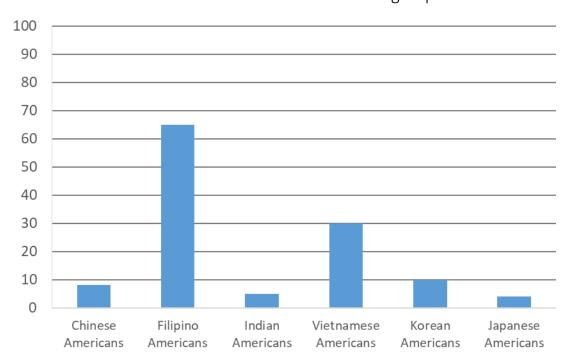
^{*} Due to significant numbers of Asian American, Native Hawaiian, and Pacific Islander Americans having *multiple* racial, ethnic, and ancestral identities, totals for sub-groups do not add to the total Asian American, Native Hawaiian, and Pacific Islander group population number.



Picture: Multi-generation family of Syro-Malankara Eastern Catholics from Washington, DC leading the Rosary during the 16th Annual Marian Pilgrimage at the Basilica of the National Shrine of the Immaculate Conception, Washington, DC, May 2018

² Mark Gray, Mary Gautier, and Thomas Gaunt, SJ. *Cultural Diversity in the Church June 2014*, 10. Washington, DC: Center for the Applied Research in the Apostolate (CARA), 2014.

Percentage Catholic in Major Asian & Pacific Island American Subgroups ³



Fifteen (arch)dioceses with the most API Catholics contain 63% of the total Asian and Pacific Island Catholic population 4

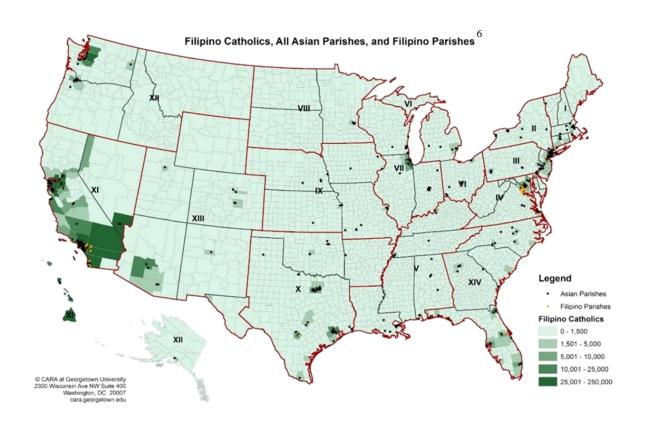
u		
Los Angeles	358,525	CA
Brooklyn	154,590	NY
San Jose	142,663	CA
Honolulu	142,008	HI
Oakland	139,228	CA
Orange	135,148	CA
San Francisco	117,073	CA
Seattle	110,184	WA
Sacramento	92,447	CA
San Diego	87,546	CA
Galveston-Houston	75,910	TX
New York	72,425	NY
San Bernardino	67,385	CA
Chicago	66,060	IL
Arlington	53,477	VA
Total	1,814,669	

Tricia C. Bruce, "National Study of Asian & Pacific Island Catholics: A Demographic Primer" (presentation, Subcommittee on Asian and Pacific Island Affairs (SCAPA), St. Louis, MO. June 9, 2015).
 Page | 4

Asian American, Native Hawaiian, or Pacific Islander Catholics 5

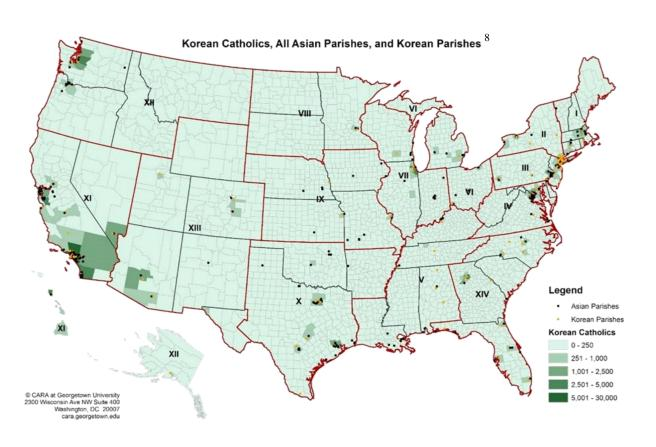
USCCB Region	Population	Parishes Serving Community**	Population per Parish
\overline{I}	90,758	16	5,672
	284,373	18	15,799
III	125,319	42	2,984
IV	140,443	34	4,131
$oldsymbol{V}$	51,036	19	2,686
VI	78,241	12	6,520
VII	148,009	21	7,048
VIII	41,461	4	10,365
IX	47,079	17	2,769
X	207,312	49	4,231
XI	1,430,779	105	13,627
XII	168,013	19	8,843
XIII	102,597	13	7,874
XIV	180,103	21	8,576

^{**}Many parishes serving Asian Catholics serve *more* than one group (390 parishes minister to 463 communities).



Mark Gray, Mary Gautier, and Thomas Gaunt, SJ. Cultural Diversity in the Church June 2014, 19.
 Washington, DC: Center for the Applied Research in the Apostolate (CARA), 2014.
 Ibid., 14.





Catholicism among Asian Pacific Islanders in the U.S. 9

In the following we present findings using data from the Pew Research Center's Asian American Survey 2012 (PAAS). Unlike most surveys, the PAAS was translated into 7 Asian languages to identify APIs with limited English fluency. Out of 3,500 adult respondents surveyed about 700 self-identified as Catholic. This is about 20 percent of the adult API population.

Demographic Characteristics

- The ethnic group with the largest share of Catholics among Asian Pacific Islanders is Filipino.
- The majority of Asian Pacific Islanders are foreign-born immigrants (about 70 percent), and Asian Pacific Islanders are dominated by members of this first generation (about 71 percent).
- Asian Pacific Islander Catholics are largely first generation compared to other Christian APIs.
- About 64 percent of adult Asian Pacific Islander Catholics are married, a rate comparable to other Asian Pacific Islander Christians and APIs of other religions and no religion.



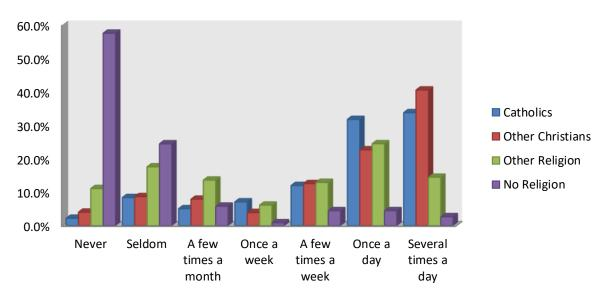
Picture: Vietnamese youth during the 16th Annual Marian Pilgrimage at the Basilica of the National Shrine of the Immaculate Conception in Washington, DC, May 2018

⁹ Jerry Z. Park, W. Matthew Henderson, Kenneth Vaughn, Tricia Bruce, and Stephen Cherry. *Asian Pacific Islander Catholics in the United States: A Preliminary Report 2015*, 14-16.

Religious Characteristics

- Asian Pacific Islander Catholics pray frequently; about 65 percent report praying once a
 day; this is similar to the frequency of prayer of APIs of other Christian faiths.
- Catholicism is very important to Asian Pacific Islander Catholics; over 93 percent of
 Catholics reported that Catholicism was at least somewhat important to them personally.
 A majority (over 65 percent) reported that Catholicism was "very important."

Frequency of Prayer by Religous Tradition¹⁰





Picture: Simbang Gabi Commissioning Mass, Archdiocese of San Francisco, December 2017

Catholicism in Asia 11

- According to analyses of numerous surveys across 26 countries in Asia, the Pew Research Center estimates about 120 million Catholics living in Asia.
- Only 3 percent of Asia's population identifies as Catholic.
- The only Asian nations or territories*** with Catholic majorities are the Philippines (about 81 percent of the Filipino population) and Timor-Leste (98 percent).
- Among the Asian host nations and territories, Catholics make up a majority of Christians in Sri Lanka, Timor-Leste, Vietnam, and the Philippines.
- Of the Asian nations and territories, Bangladesh, Bhutan, Cambodia, and Mongolia have the lowest percentages of Catholics.
- The persecution of minority Christians in several of the Asian host nations have contributed to Asian Christian immigration to the United States.
- About 76 million or 63 percent of Catholics in Asia are from the Philippines. Catholics in China and India take up an additional 16 percent of the Catholics in Asia.

*** Territories refer to disputed territories and culturally distinct or governmentally autonomous areas that are under the governance of another nation.



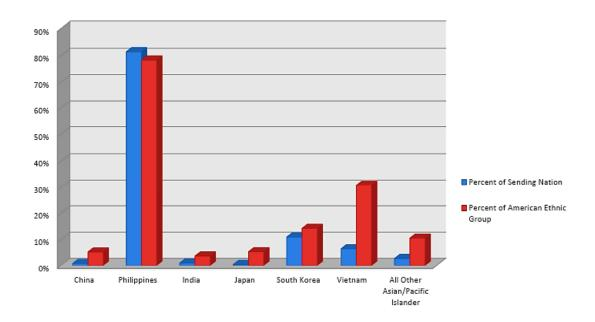
Picture: Semana Santa (Holy Week) celebration in Flores, Indonesia. The statue of the Sorrowful Mother, Tuan Ma, is carried by devotees to the cathedral during the Good Friday Procession.

¹¹ Ibid., 4 & 6. Page | 9

Catholicism in Migration: From Asia to the United States 12

- Migration to the U.S. tends to be "pro-Christian." Even in countries where Christianity is not the dominant religion, immigrants from those countries are disproportionally Christian.
- With the exception of Filipino immigrants to the US, Asian immigrants are
 disproportionally Catholic compared to their presence in their countries of origin. For
 example, while less than 7 percent of Vietnam is Catholic, more than 30 percent of
 Vietnamese immigrants identify as Catholic.
- Showcased below is the comparative difference between the percentage of Catholics in specific Asian sending nations and the percentage of Catholic immigrants from those countries.

Percent of Catholics in Sending Nations and among First Generation Asian American Ethnic Groups ¹³



¹² Ibid., 12.

¹³ Ibid., 13.

Catholicism in the Pacific Islands 14

- The Pacific Island nations and territories have a much higher percentage Catholic than do the Asian host nations and territories.
- Of the estimated 9.9 million people in 21 major Pacific Island nations, about 2.9 million or 29 percent identify as Catholic.
- In the Pacific Islands, Catholicism is the dominant religion of seven nations including the Federated States of Micronesia, Guam, Kiribati, New Caledonia, the Northern Mariana Islands, Palau, and Wallis and Futuna.
- Of the Pacific Island host nations, Wallis and Futuna has the highest percentage of Catholics at 95.2 percent.
- Of the Pacific Island nations and territories, Tuvalu has the lowest percentage of Catholics at 0.5 percent.
- Papua New Guinea is the largest nation by population among the Pacific Island nations.
 As such, the 2 million Catholics comprise 71 percent of the Catholics of the Pacific Islands.
- The Catholics of French Polynesia, Guam, New Caledonia and the Solomon Islands constitute another 17 percent of the Pacific Island Catholics.
- The remaining 13 percent of Pacific Island Catholics come from 16 other countries in the Pacific region.



Picture: In Samoan culture, Ifoga, "a public atonement of a wrongdoing" is an expression of an apology for any wrong done by one family against another. In this tradition, one or two people representing the community kneel in front of the altar while draped with a fine mat. The sign of acceptance is shown when this fine mat is removed.

devotions know Parish

Involvement parishiothers

Simbang traditions strong community

practices through different hospitality

Catholics contribution

local good celebrations church contribute

culture monetary participating new Chinese

presence Asians Mary clocese Filipinos sense

presence Asians Mary clocese Filipinos people prayer active

money service being devotion Pacific help

money service being devotion people prayer active

youth love serve Family life children various

work masses more events Eucharistic Korean

ethnic values financial language talent respect

fundraising Sharing activities support many

time ministry volunteerism religious

financially

group Mass Vietnamese ministries

celebration contributions

Catholic participation

education Volunteering

The word cloud above was generated from open-ended responses to the question, "What are the three biggest contributions Asian and Pacific Island communities make to your parish?" The more frequently the word appears among responses, the larger the size of the word within the image. Tricia C. Bruce, "National Study of Asian & Pacific Island Catholics: A Demographic Primer" (presentation, Subcommittee on Asian and Pacific Island Affairs (SCAPA), St. Louis, MO. June 9, 2015

To see full reports and more demographics, please visit our website at: http://www.usccb.org/issues-and-action/cultural-diversity/asian-pacific-islander/demographics/index.cfm